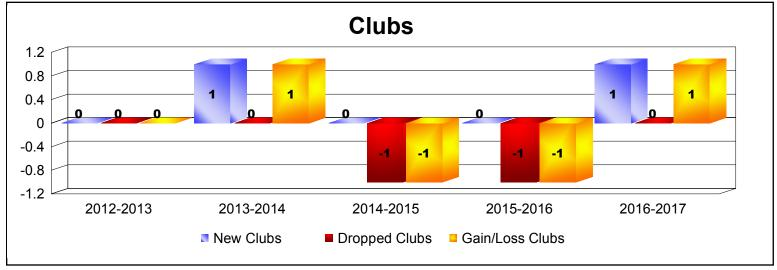
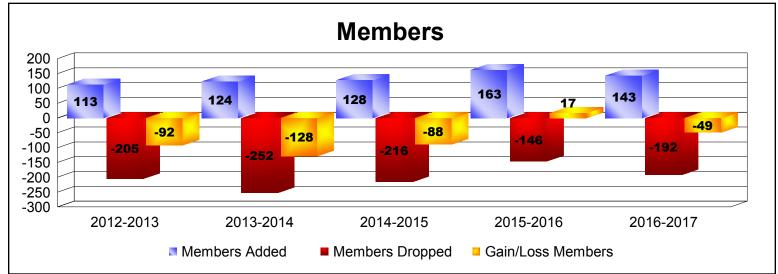
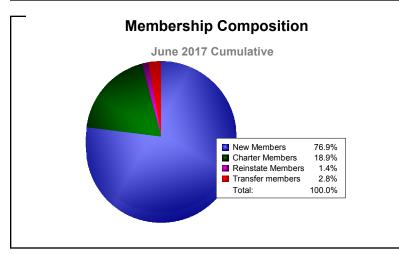
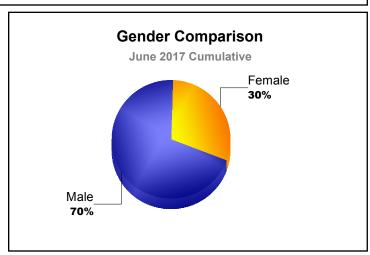
District 108IB3 As of June 2017 Cumulative

Year	New Clubs	Dropped Clubs	Gain/ Loss Clubs	New Members	Charter Members	Reinstate Members	Transfer Members	Total Member Added	Total Members Dropped	Gain/ Loss Members
2012-2013	0	0	0	99	1	3	10	113	-205	-92
2013-2014	1	0	1	90	23	5	6	124	-252	-128
2014-2015	0	-1	-1	105	0	7	16	128	-216	-88
2015-2016	0	-1	-1	145	0	3	15	163	-146	17
2016-2017	1	0	1	110	27	2	4	143	-192	-49
Average	0	0	0	110	10	4	10	134	-202	-68









MBR0065 Page 1 of 1 7/21/2017 12:49:34PM